# **FUNCTION**

# CAT.NO.

# MMP-100S/SH/1N/2

# **ModuleX°100**

# c(VL)=

## **SPECIFICATION**

- Light Source
- Input Voltage
- Input current
- Power Consumption
- **Dedicated Driver**
- Weight
- Dimming Control
- Dimming Range
- UL File number

LED Module (Mounted)

AC120V(Dedicated driver input voltage) 0.334A(AC120V input)

39.9W(AC120V input)

TRACK LIGHT

Constant current (50/60Hz shared)

1.88 lbs,855g (Driver weight is included)

E477257

delivered lumen (N)for Narrow (M)for Medium

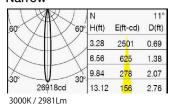
- life rating
- warranty coverage
- CRI(Ra)
- color temperature

40.8Lm/W(AC120V input) 48.4Lm/W(AC120V input) 50,000hours. L70

5 years 93 typ

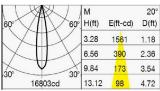
2700K,3000K,3500K,4000K

# Narrow



E(ft-cd)	2700K 2819lm	3000K 2981Im	3500K 3045lm	4000K 3106lm	
3.28ft	2365	2501	2555	2606	
6.56ft	591	625	639	651	
9.84ft	263	278	284	289	
13.12ft	148	156	160	163	

# Medium



1000300	10.12	90	-	
3000K / 2981Lm				

E(ft-cd)	2700K	3000K	3500K	4000K
	2819lm	2981lm	3045lm	3106lm
3.28ft	1476	1561	1595	1626
6.56ft	369	390	399	406
9.84ft	164	173	177	180
13.12ft	92	98	100	101

Tilt lock

Set screw(M3)

# PRODUCT CODE

MMP-100S/SH/W or M or S/1N/N/30B27/N1/2 MMP-100S/SH/W or M or S/1N/N/30B30/N1/2 MMP-100S/SH/W or M or S/1N/N/30B35/N1/2 MMP-100S/SH/W or M or S/1N/N/30B40/N1/2 MMP-100S/SH/W or M or S/1N/M/30B27/N1/2 MMP-100S/SH/W or M or S/1N/M/30B30/N1/2 MMP-100S/SH/W or M or S/1N/M/30B35/N1/2 MMP-100S/SH/W or M or S/1N/M/30B40/N1/2

# HOW TO READ THE PRODUCT CODE

### MMP-100S/SH/W/1N/N/30B27/N1/2 $\frac{2}{3}$ $\frac{3}{4}$ $\frac{5}{5}$ $\frac{6}{6}$ 7 8 9

- 1 Basic product Series
- 2 Hood type (SH)for Slant hood
- 3 Choose the letter code to designate the desired color of Product (W)for White (M)for Matte Black (S)for Silver
- Adapter Type (1N) for NÓRDIC ALUMINIUM INC
- 5 Choose the letter code to designate the desired light distribution (N)for Narrow 11° (M)for Medium 20°
- 6 Light Source
- 7 Choose the letter code to designate the desired Color Temperature (27)for 2700K (30)for 3000K (35)for 3500K (40)for 4000K
- Designates led driver type (N1)for Non-Dimming
- 9 Authentication (2)for UL/cUL

# Lens Filter options

Full-Diffuser Lens Filter MI A-100/DF01 Semi-Diffuser Lens Filter MLA-100/DS02 Full-Spread Lens Filter MLA-100/SF01 Semi-Spread Lens Filter MLA-100/SS01 MLA-100/EC02 Edge Control Lens Filter Sharpener Lens MLA-100/SH01 (available only for narrow distribution)

# 7 3/64" 1 3/8" 179mm 35mm 124.4mm Pan lock Set screw(M3) .5mm 13/16"

5 13/32

137.1mm

# ATTENTION

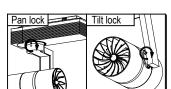
53.1mm

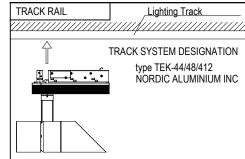
35.8mm

•This fixture is compatible with NORDIC ALUMINIUM 2-circuit track only. The fixture attaches to both the left and right circuit rails of the track. Please ensure that only one power feed is supplied to the track.

2 13/16"

71.5mm





**SPECIFICATION SHEET** 

CREATED DATE 6/29/2018 **REVISION DATE** 7/27/2018